Chinese surpluses & currency valuation, 2004-2017

Jeffrey Frankel, Harpel Professor of Capital Formation & Growth Harvard Kennedy School

2017 NJIT Economic/Bubble Conference; Leir Retreat Center, Fri., 11/3-Sat. 11/4 Session 4: The China Problem

China adjusts

• The RMB was undervalued in 2004-08 by all three kinds of measures (very rare!):

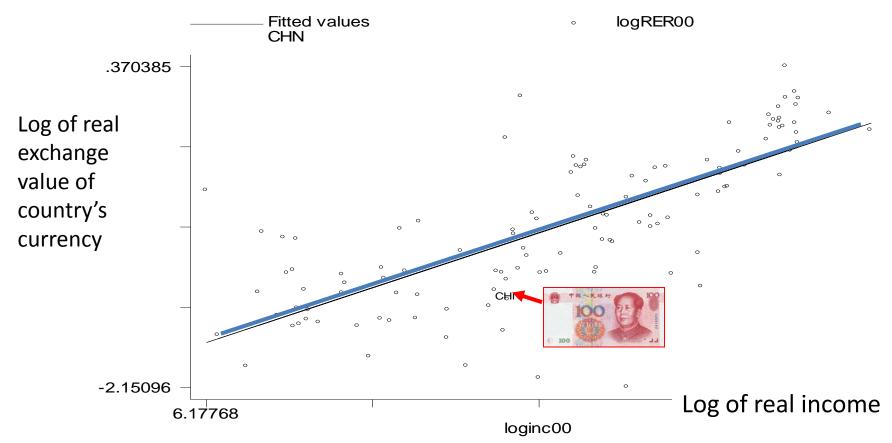


- 1. prices were low, even adjusted for income/cap;
- 2. the trade and CA surpluses reached high levels;
- 3. FX reserves were rising, reaching world-record levels.
- China had adjusted by 2014:
 - 1. RMB, wages & prices rose => undervaluation ended.
 - 2. The trade surplus peaked in 2007 at 7% of GDP,
 - then came down to 2% of GDP.
 - 3. Reserves peaked in 2014, then fell.

1. China's RMB undervalued \approx 25-36% in 2000-05

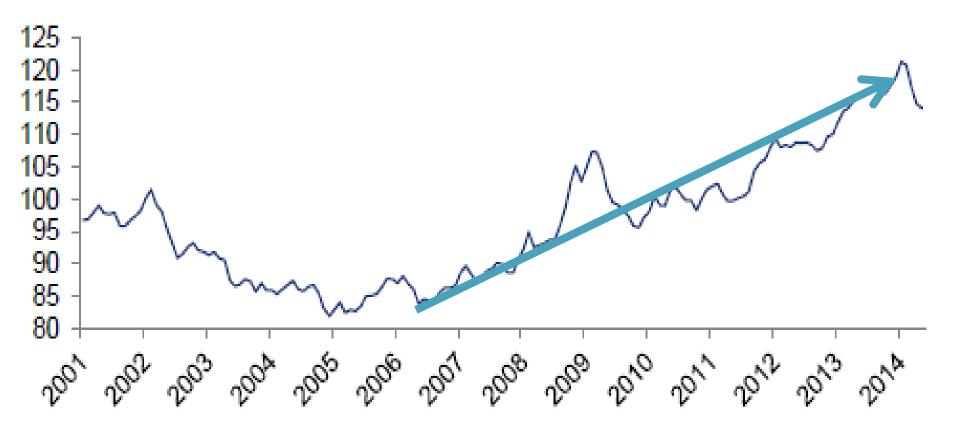
estimated by PPP adjusted for Balassa-Samuelson

Cross-section of 118 countries



Frankel (2006): "On the Yuan: The Choice Between Adjustment Under a Fixed Exchange Rate and Adjustment under a Flexible Rate," *Understanding the Chinese Economy*, G.Illing, ed. (OUP).

Real appreciation of Chinese RMB 2005-2014



Dooley, Folkerts-Landau, Garber (2014)

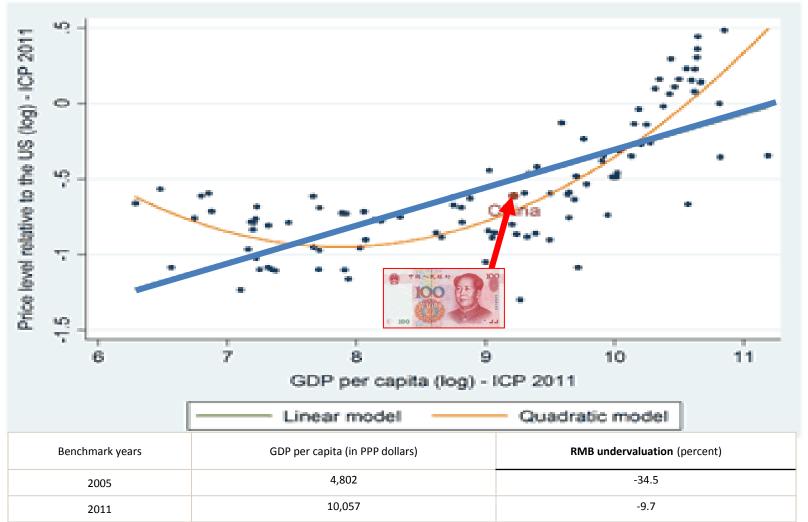
Figure 1: China Real Effective Exchange Rate

Source: BIS, Deutsche Bank Research

RMB undervaluation disappeared by 2011-14 estimated by PPP adjusted for Balassa-Samuelson

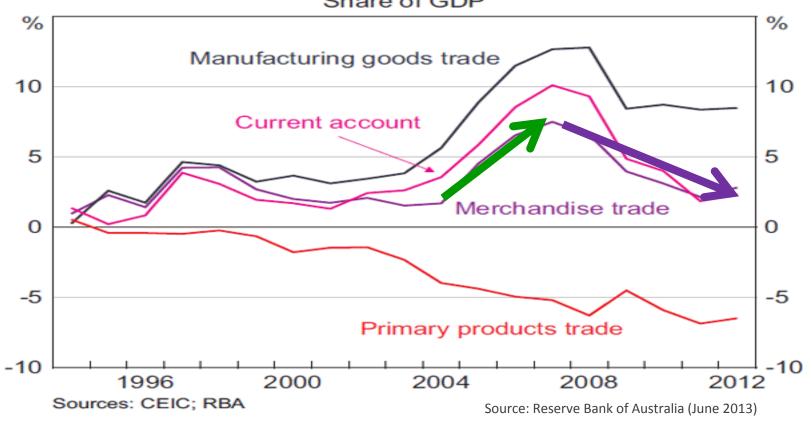
M.Kessler & A.Subramanian, PIIE, May 2014

"Is the Renminbi Still Undervalued? Not According to New PPP Estimates"



2. China's trade & CA surpluses peaked in 2007, and then fell to 2% of GDP.

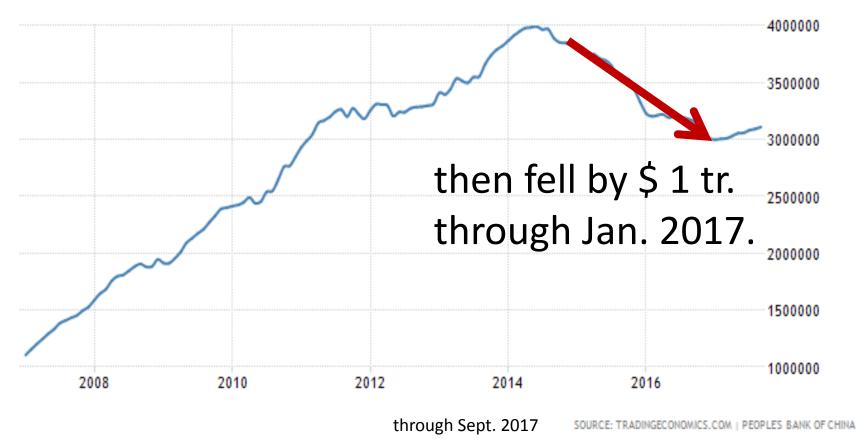
China – Trade Balance Share of GDP



China runs a deficit in primary products, offset by a surplus in manufactures.

3. China's forex reserves peaked in June 2014,

CHINA FOREIGN EXCHANGE RESERVES



PBoC stopped intervening to push down the RMB. The opposite.

Frankel, "Chinese currency manipulation not a problem," *East Asia Forum*, March 9, 2015.



"Assessing China's Exchange Rate Regime," with Shang-Jin Wei, *Economic Policy*, 2007.

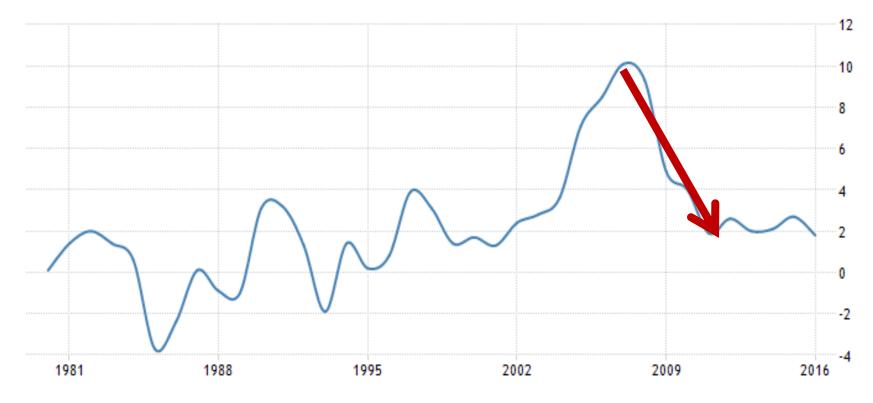
"The Renminbi Since 2005," in *The US-Sino Currency Dispute: New Insights from Economics, Politics and Law*, edited by S. Evenett (CEPR: London) 2010, 51-60.

"China Adjusts," *Project Syndicate*, March 23, 2012.

"Congress, China, and Currency Manipulation," China-US Focus, vol. 6, April 2015, 36-38.

China's Current Account peaked in 2007 at 10% of GDP and then fell to 2% of GDP.

CHINA CURRENT ACCOUNT TO GDP



SOURCE: TRADINGECONOMICS.COM | STATE ADMINISTRATION OF FOREIGN EXCHANGE, CHINA

Slowdown, 2012-2017

China's growth averaged 10% over 1980-2010, then declined below 7%.



SOURCE: TRADINGECONOMICS.COM | NATIONAL BUREAU OF STATISTICS OF CHINA